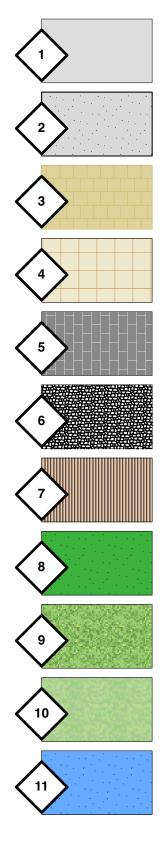
DRAWING LIST

SHEET	DRAWING TITLE
L0.0	Landscape Cover Sheet
L1.0	Landscape Site Plan
L1.1	North Planting Plan
L1.2	South Planting Plan
L1.3	Upper Podium Level South Landscape Plan
L1.4	Landscape Area Calculation
L2.0	Landscape Sections
L3.0	Landscape Details
L3.1	Landscape Details
L3.2	Landscape Details

MATERIALS LEGEND



CIP CONCRETE PARKADE RAMP Vehicular only

CIP CONCRETE INTERNAL PATH Pedestrian only

AMENITY PATIO AND INTERNAL PATH Belgard Papyrus Pavers

PRIVATE PATIO MUTUAL MATERIALS Vancouver Bay Slabs

BUILDING ENTRY Bedrock Black Tusk Basalt Pavers

DRIP STRIP 4" deep on 3/4" drain rock

WOOD DECK

ARTIFICIAL TURF

DECORATIVE PLANTING

SOD LAWN

RUBBER SURFACE


FURNITURE LEGEND



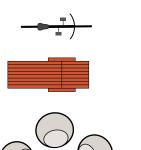
BBQ

TRELLIS

No rain protection

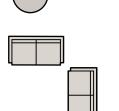


BENCH



BIKES Bola Bike Racks LOUNGER LANDSCAPE FORMS Chill Chaise Lounge

SEATING



LOUNGE SEATING

FIREPLACE

Finish: Broom Colour: Natural Buildup by others Finish: Broom Colour: Natural Pattern: saw cut as shown, min. 4" thickness Colour: Charcoal Size: 18" x 18" x 2 3/8"

Colour: Latte Size: 2' x 2' x 2"

Size: 1' x 2'

SCALE NTS

1:200

1:100

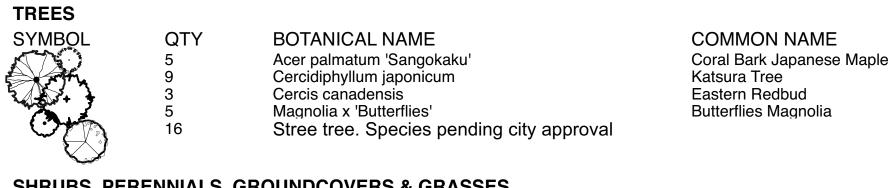
1:100

1:100

1:200

AS SHOWN AS SHOWN AS SHOWN

AS SHOWN



SHRUBS, PERENNIALS, GROUNDCOVERS & GRASSES

SYMBOL A3 Ba Bm Gs Gh hm HI ic ii Ir Id Lp Iu nm Rh Rb Rn	QTY 122 57 285 231 32 18 19 157 86 234 48 130 15 27 44 69 167 23	BOTANICAL NAME Azalea 'Hino-Crimson' Berberis thunbergii 'Atropurpurea' Buxus microphylla 'Green Beauty' Gaultheria shallon Geranium himalayense Hakonechloa macra Hydrangea macrophylla 'Forever Pink' Ilex crenata 'Bennett's Compact' Iris sibirica Dianthus 'Black Cherry Frost' Sidalcea hybrida 'Brilliant' Lonicera Pileata Lupinus polyphyllus 'Gallery Blue' Nepeta mussinii Rhododendron Rhododendron 'Blaauws Pink' Rosa nutkana
Rb	69	Rhododendron 'Blaauws Pink'
Rn	167	Rosa nutkana
rc	23	Rubus calycinoides
rf	22	Rudbeckia hirta 'Cherry Brandy'
Sh	148	Sarcococca hookeriana var. humilis
Ti	166	Taxus x media 'Hillii' (Male Plants Only)
Vo	114	Vaccinium Ovatum

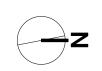
COMMON NAME Hino-Crimson Azalea Red Leaf Japanese Barberry Littleleaf Boxwood Lemon Leaf Lilac Geranium Japanese Forest Grass Forever Pink Hydrangea Bennett's Compact Japanese Holly Siberian Iris Red Dianthus Miniature Hollyhock Privet honeysuckle Gallery Blue Lupine Catmint Rhododendron Blaauws Pink Azalea Nootka Rose Creeping Bramble Cherry Brandy Gloriosa Daisy Himalayan Sweet Box Hill's Yew Thunderbird Evergreen Huckleberry

LANDSCAPE NOTES

- 1. All work shall meet or exceed the requirements as outlined in the current Edition of the Canadian Landscape Standard.
- 2. Plant sizes and related container classes are specified according to the Canadian Landscape Standard current Edition. For container classes #3 and smaller, plant sizes shall be as shown in the plant list and the Standard; for all other plants, both plant size and container class shall be as shown in the plant list. Specifically, when the plant list call for #5 class containers, these shall be as defined in the CNLA (ANSI) Standard.
- 3. Area of search for specified plant material shall include the Lower Mainland of British Columbia, Vancouver Island, Washington and Oregon States.
- 4. All plant material used on this project shall be hardy in this climate. Plant types have been selected with this as a primary criteria. This Contractor shall guarantee that plant material supplied has equal provenance, ie: it is developed from cuttings or seeds collected in an area of similar climatic characteristics.
- 5. Substitutions in plant material will not be considered unless written proof is submitted thirty (30) days prior to scheduled installation stating a specified plant cannot be obtained within the specified area of search.
- 6. All trees to be staked in accordance with CNLA Standards.
- 7. For all existing on site services and survey symbols refer to survey drawings.
- 8. All landscaping and treatment of the open portions of the site shall be completed in accordance with the approved drawings within six (6) months of the date of issuance of any required occupancy permit, or any use or occupancy of the proposed development not requiring an occupancy permit, and thereafter permanently maintained in good conditions.

SIZE		
6cm Cal. B&B		

SIZE / SPACING
#2 pot / 24" O.C.
#2 pot / 36" O.C. #2 pot / 24" O.C.
#2 pot / 24" O.C.
#1 pot / 12" o.c.
#1 pot / 18" o.c.
#2 pot / 4' o.c. #2 pot/3' o.c.
#1 pot / 18" o.c.
#1 pot / 18" O.C.
#2 pot / 18" O.C. #2 pot / 42" O.C.
#1 pot / 18" o.c.
#1 pot / 30" O.C.
#2 pot / 36" O.C.
#2 pot / 36" O.C. #2 pot / 24" O.C.
#1 pot / 12" o.c.
#1 pot/18" o.c.
#1 pot / 24" O.C.
3' ht B&B, R to R #2 pot/ 30" O.C.
" = pou oo o.o.



7	3/4/25	ISSUED FOR DP	WH
6	12/23/24	ISSUED FOR DP	WH
-			
5	10/30/24	ISSUED FOR DP	WH
4	11/21/23	ISSUED FOR DP	WH
3	11/11/23	ISSUED FOR DP	WH
2	11/01/23	ISSUED FOR DP	WH
1	07/21/23	ISSUED FOR DP	WH
no.:	date:	item:	by:
Revisions:			

Stamp:



102 - 1637 West 5th Avenue Vancouver B.C. V6J 1N5 P 604.684.4611 | F 604.684.0577 | www.dkl.bc.ca Client:



Project:

ALOUETTE **ON THE PARK**

12209, 12219, 12231, 12241, 12251, 222nd Street, 22190 123rd Ave, Maple Ridge

Drawn by:	WH
Checked by:	РК
Date:	10/30/24
Scale:	NTS

Drawing Title:

Landscape Cover Sheet

Project No.:

23043

Sheet No.:

L0.0



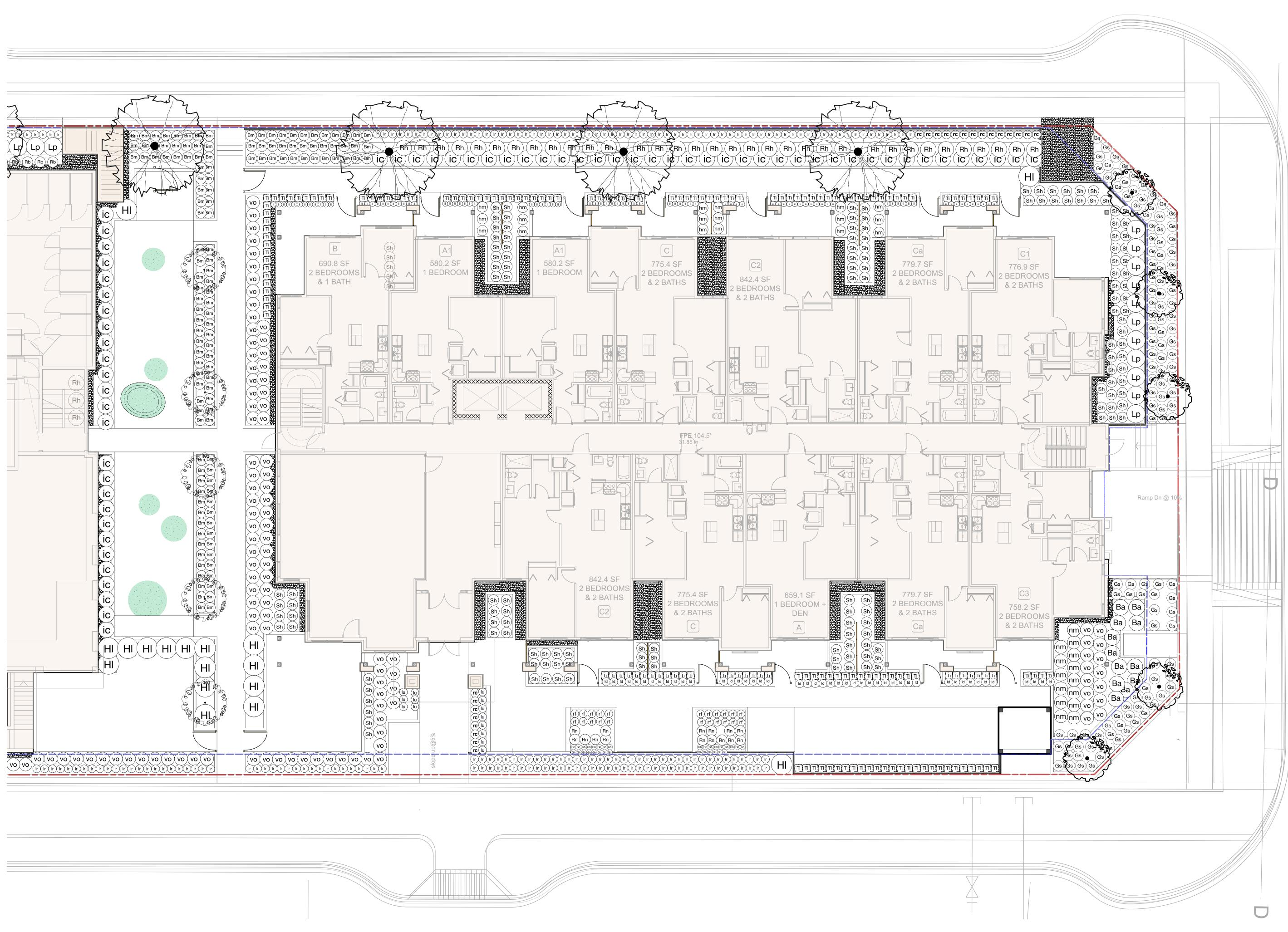



Landscape Site Plan

Project No.:

23043

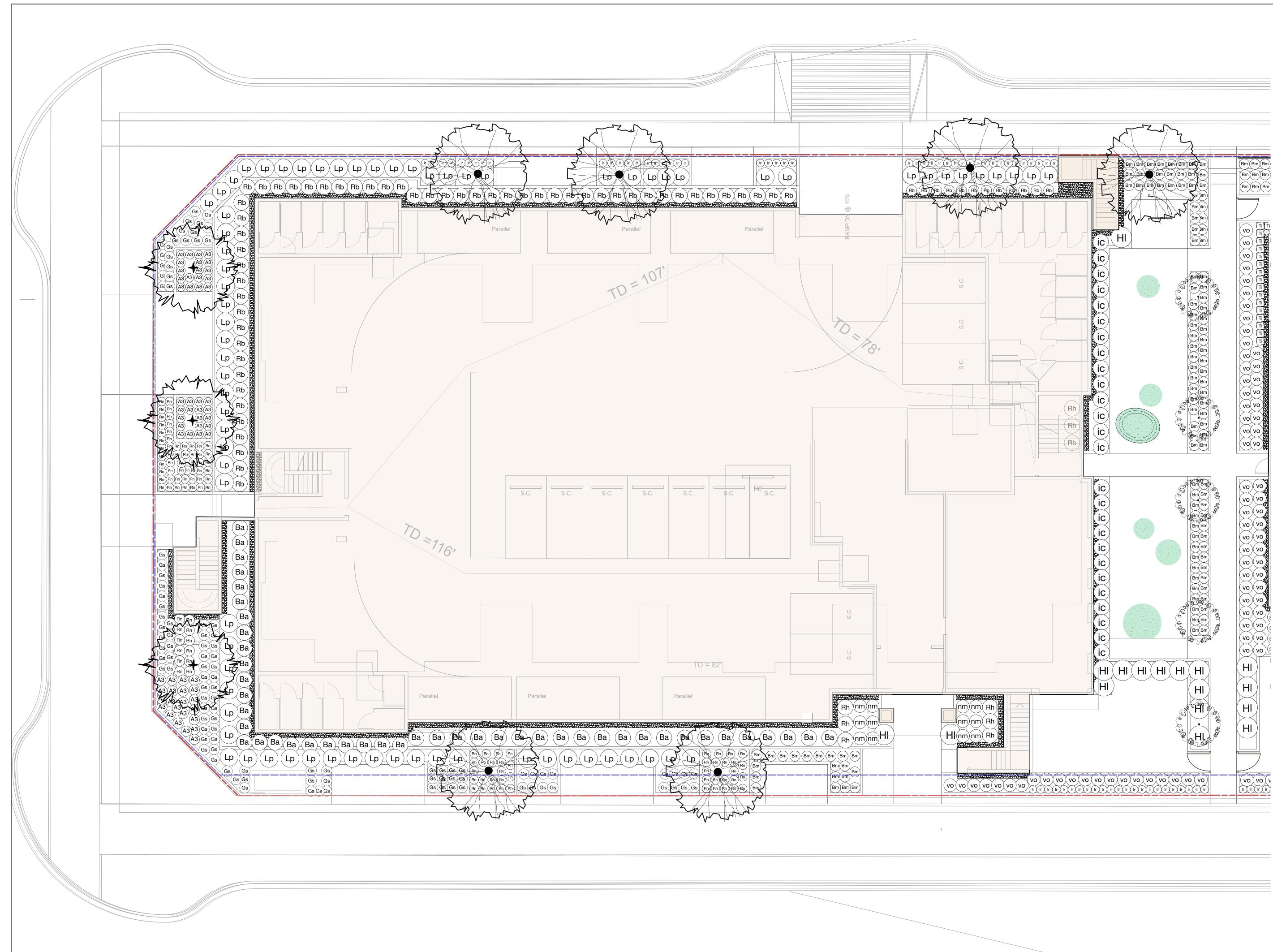
Sheet No .:



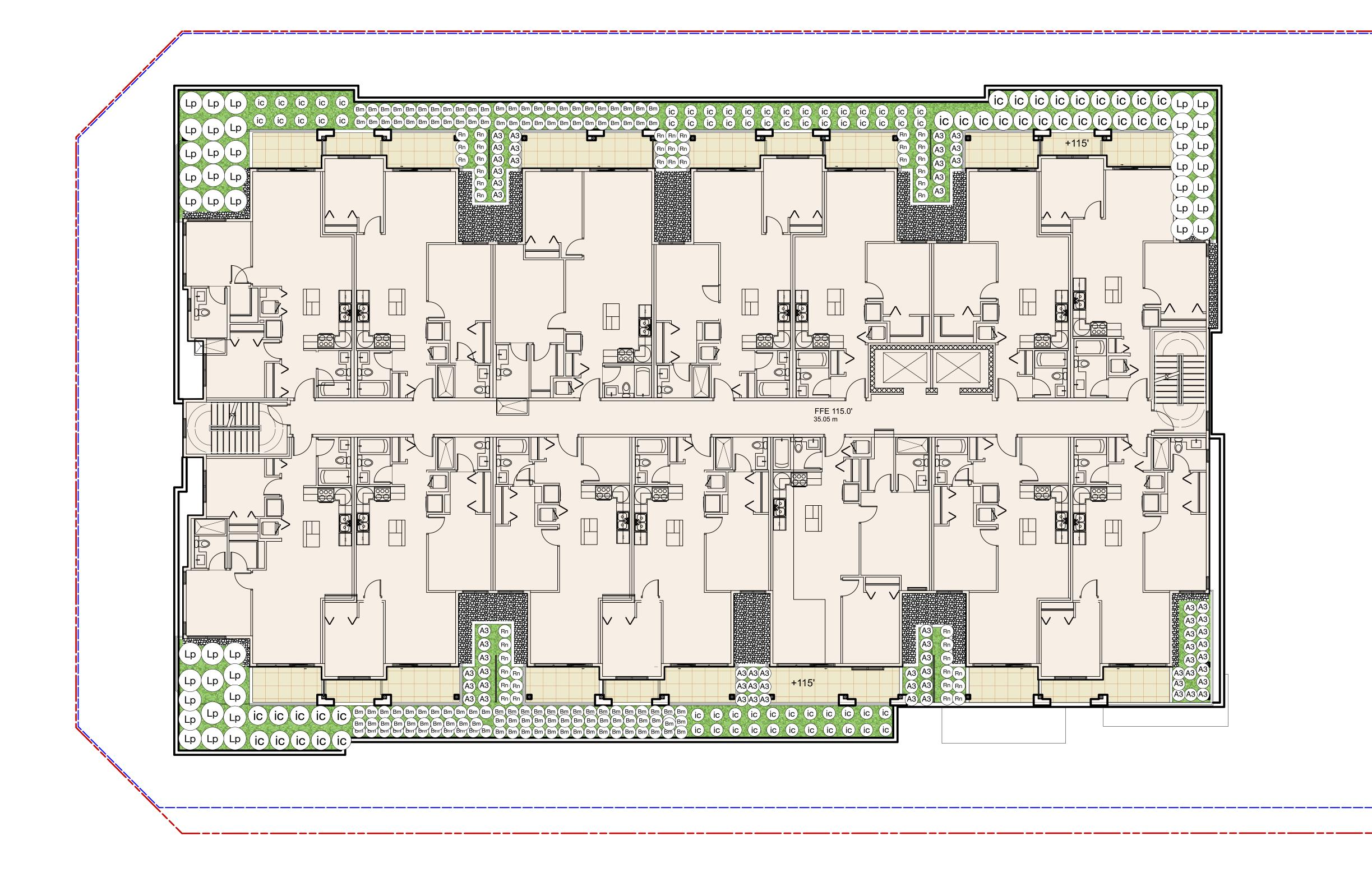


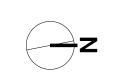
23043

Sheet No.:









7	3/4/25	ISSUED FOR DP	WH
6	12/23/24	ISSUED FOR DP	WH
5	10/30/24	ISSUED FOR DP	WH
4	11/21/23	ISSUED FOR DP	WH
3	11/11/23	ISSUED FOR DP	WH
2	11/01/23	ISSUED FOR DP	WH
1	07/21/23	ISSUED FOR DP	WH
no.:	date:	l item:	b <i>u</i>
110	uale.	item.	by:
Revisions:			

Stamp:



DURANTE KREUK LTD. LANDSCAPE ARCHITECTS 102 - 1637 West 5th Avenue Vancouver B.C. V6J 1N5 P 604.684.4611 | F 604.684.0577 | www.dkl.bc.ca Client:



Project:

ALOUETTE ON THE PARK

12209, 12219, 12231, 12241, 12251, 222nd Street, 22190 123rd Ave, Maple Ridge

Drawn by:	WH
Checked by:	РК
Date:	10/30/24
Scale:	1:100

Drawing Title:

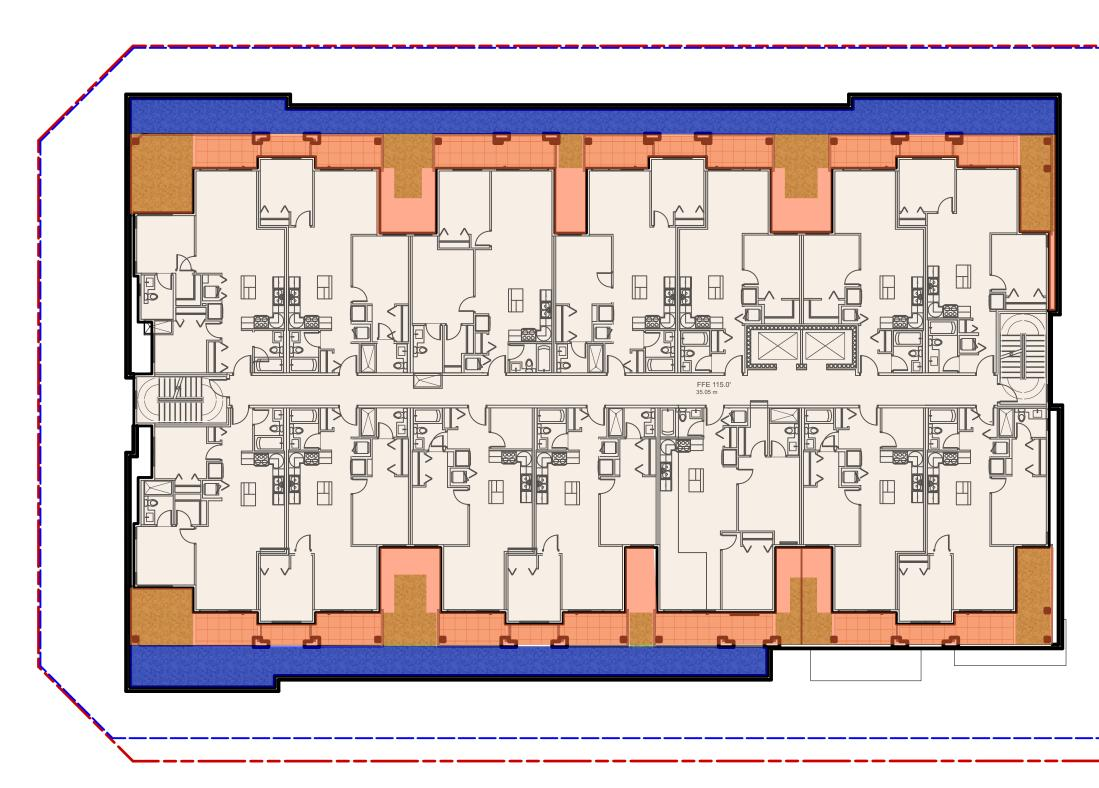
Upper Podium Level South Landscape Plan

Project No.:

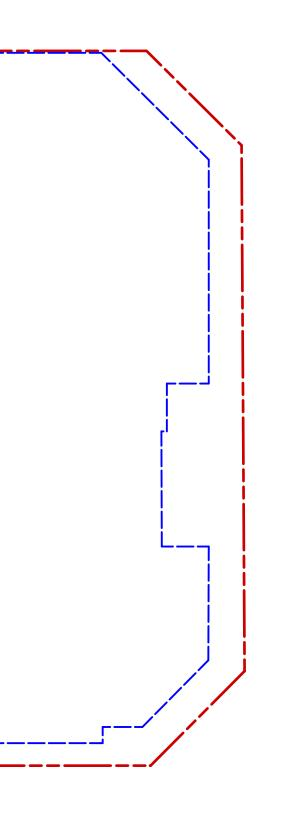
23043

Sheet No .:





LEVEL 2 LANDSCAPE AREA CALCULATION PRIVATE OUTDOOR AREA: 243.05 sq.m/2616.17sq.ft COMMON OPEN AREA:133.46sq.m/1436.55sq.ft





12209, 12219, 12231, 12241, 12251, 222nd Street, 22190 123rd Ave, Maple Ridge

Drawn by:	WH
Checked by:	РК
Date:	10/30/24
Scale:	1:200

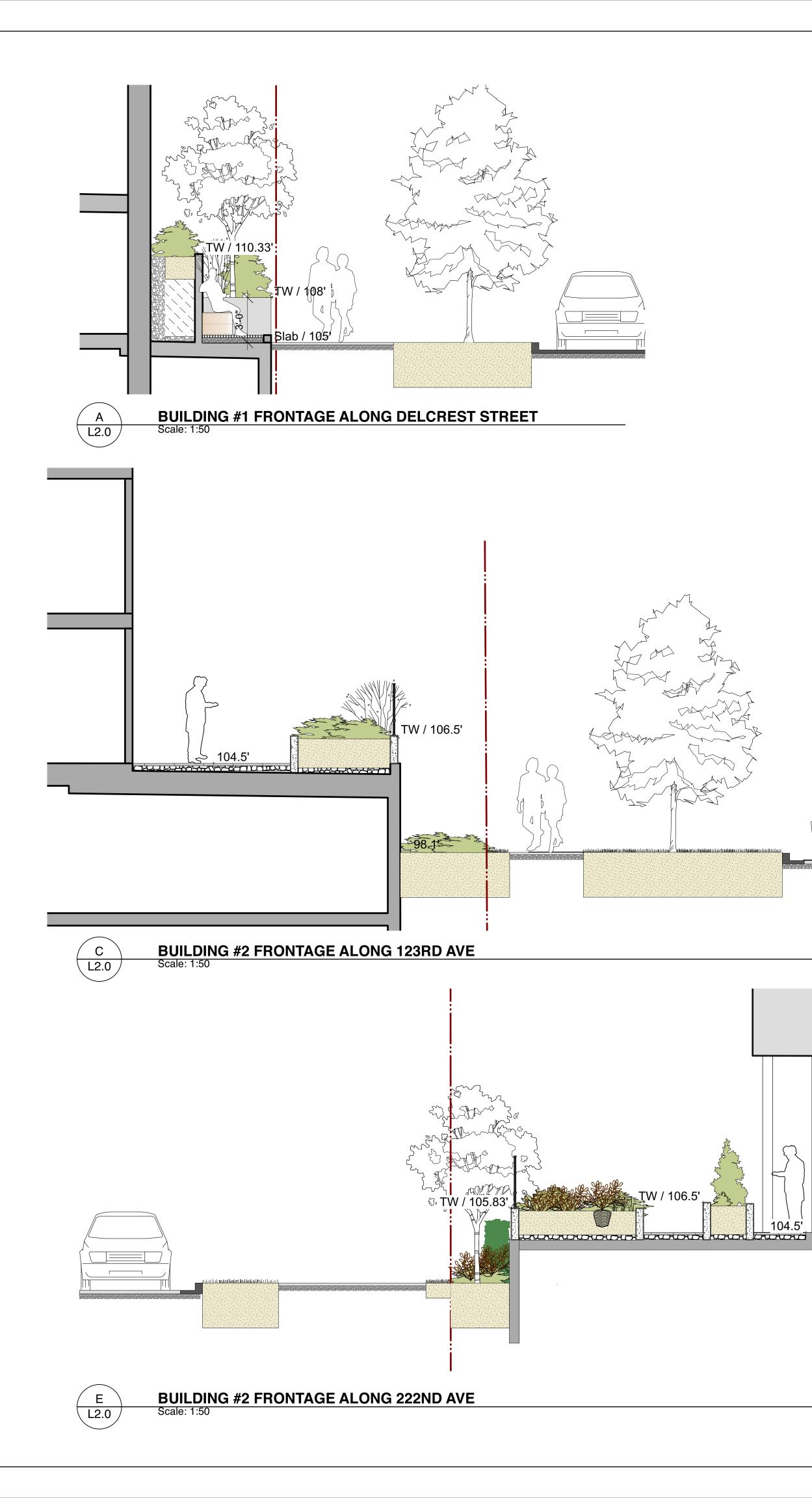
Drawing Title:

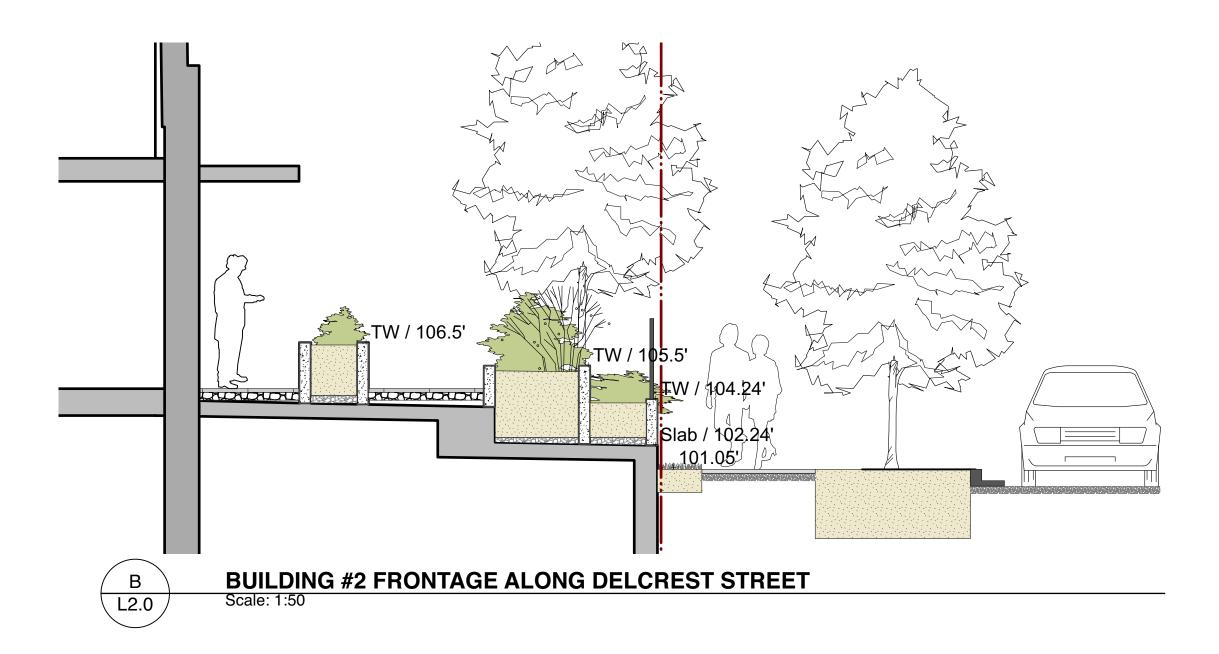
Landscape Area Calculation

Project No.:

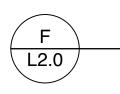
23043

Sheet No .:









BUILDING #2 FRONTAGE ALONG 222ND AVE Scale: 1:50



AS SHOWN

Landscape Sections

L2.0

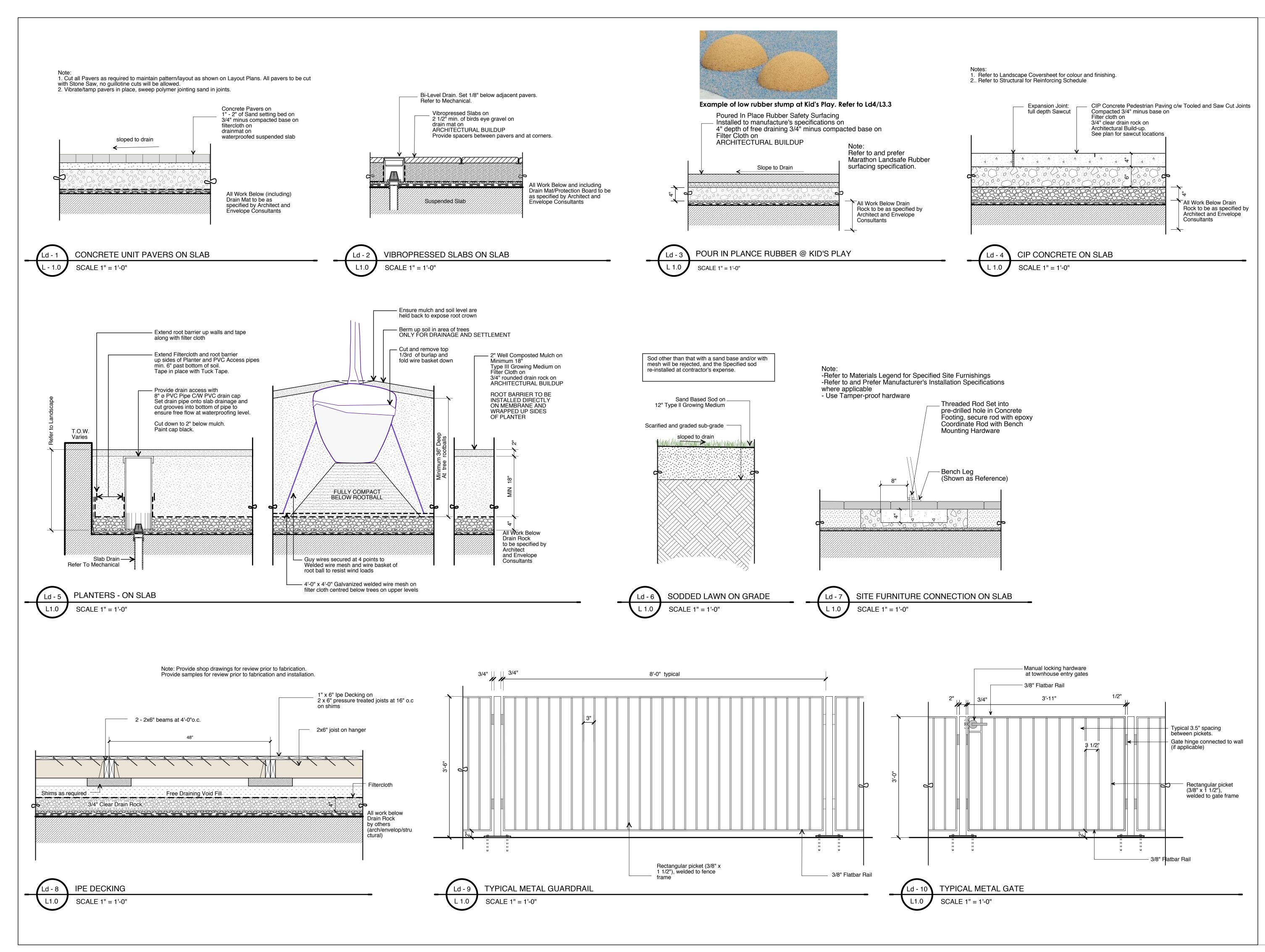
Project No.:

23043

Sheet No .:

Scale:

Drawing Title:





L3.0

23043

Sheet No.:

Bola Bike Rack

Product Data Sheet



landscapeforms

An artful solution for bicycle storage and security that meets Association of Pedestrian and Bicycle and Professionals (APBP) recommendations. Bola's understated design doesn't conflict with other site elements. An artful solution for bicycle storage and security that meets Association of Pedestrian and Bicycle and Professionals (APBP) recommendations. Bola's understated design doesn't conflict with other site elements.

Bike Rack Capacity: 2 bikes

- Bike racks made of 1.5" o.d., .120" wall stainless steel tubing, with a #4 satin electropolish finish on bare stainless steel. Bola is also available in powdercoated steel.
- Bola must be embedded.
- Bola can secure two bicycles parked parallel to the rack.
- The bicycles can be headed in opposite directions, or in the same direction. The rack provides two-point contact to prevent the bicycle
- from tipping over. • A standard D-shaped bike lock can secure both a wheel and the frame.

Finishes

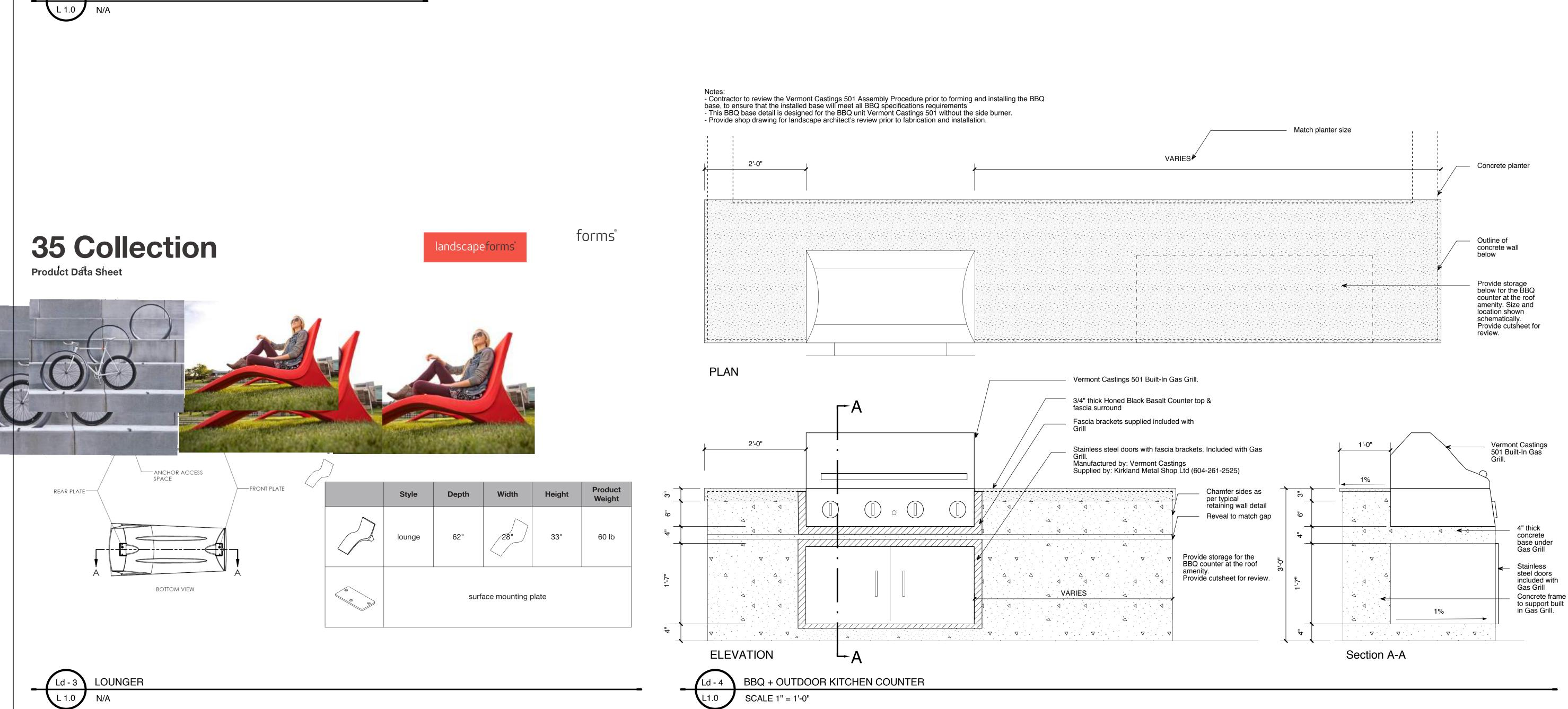
- All metal parts are finished with Landscape Forms' proprietary Pangard II® polyester powdercoat, a hard yet flexible finish that resists rusting, chipping, peeling and fading.
- Call for standard color chart.

To Specify • Select bike rack style. Specify powdercoat color or stainless steel.

BIKE RACK







12251, 2	2219, 12231, 12241 22nd Street, 22190 /e, Maple Ridge
Drawn by:	WH
Checked by:	РК
Date:	10/30/24
Scale:	AS SHOWN
Londo	cape Details
Lanus	
Lanos	

Stamp:

Client:

7	3/4/25	ISSUED FOR DP	WH
6	12/23/24	ISSUED FOR DP	WH
5	10/30/24	ISSUED FOR DP	WH
4	11/21/23	ISSUED FOR DP	WH
3	11/11/23	ISSUED FOR DP	WH
2	11/01/23	ISSUED FOR DP	WH
1	07/21/23	ISSUED FOR DP	WH
no.:	date:	item:	by:
Revisions:			

DURANTE KREUK LTD. LANDSCAPE ARCHITECTS

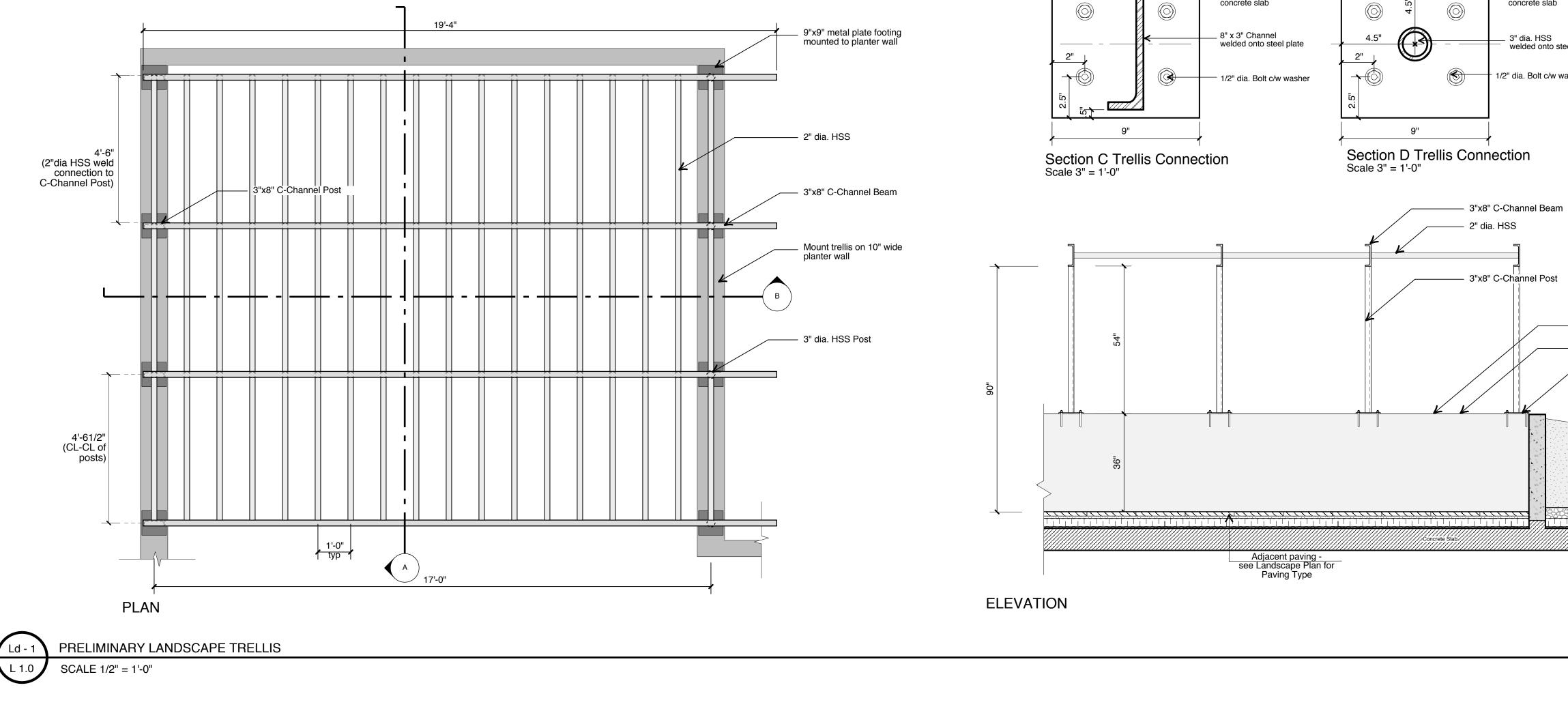
102 - 1637 West 5th Avenue Vancouver B.C. V6J 1N5

P 604.684.4611 | F 604.684.0577 | www.dkl.bc.ca

LEDINGHAM MCALLISTER

L3.1

Sheet No.:
































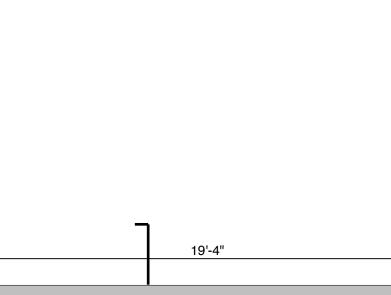


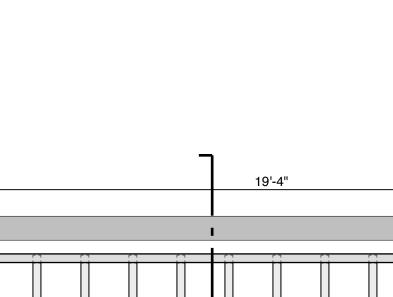












ELEVATION

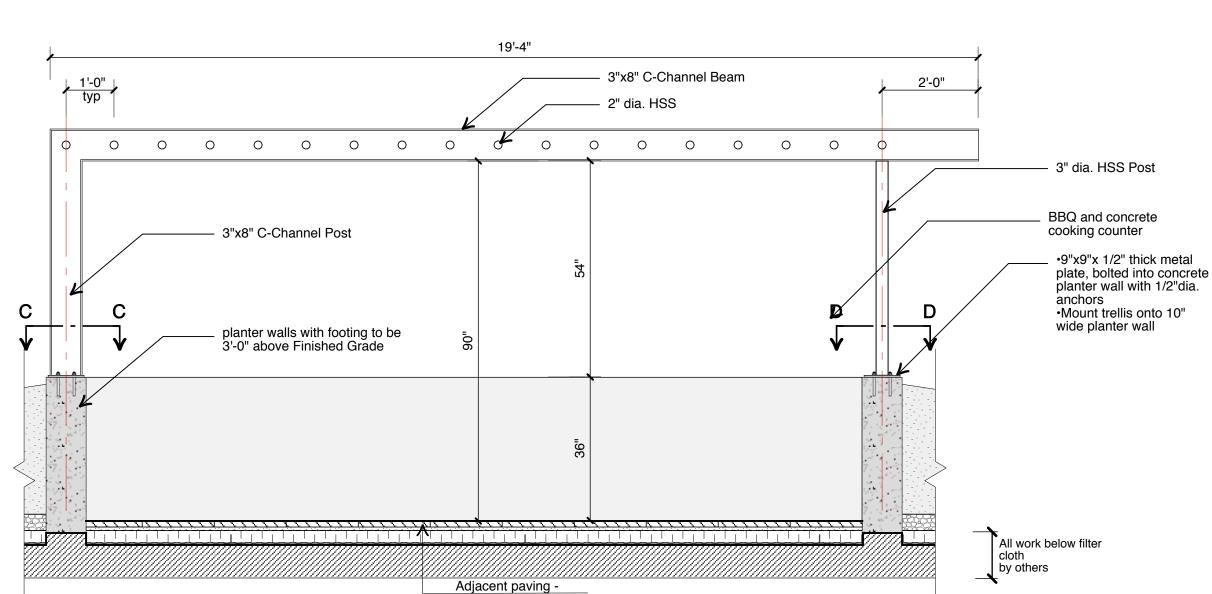
Adjacent paving -see Landscape Plan for Paving Type

9" sq. 1/2" thick steel plate

concrete wall secured into

bolted onto 10" wide cip.

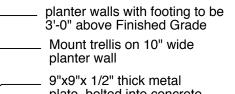
concrete slab

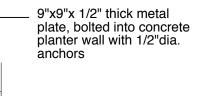


9" sq. 1/2" thick steel plate bolted onto 10" wide cip. concrete wall secured into concrete slab

_ 3" dia. HSS welded onto steel plate

1/2" dia. Bolt c/w washer





All work below filter cloth by others

7 3/4/25

6

5

4

3

2

12/23/24

10/30/24

11/21/23

11/11/23

11/01/23

1 07/21/23

no.: date:

Revisions:

Stamp:

ISSUED FOR DP

item:

WH

WH

WH

WH

WH

WH

WH

by:



DURANTE KREUK LTD. LANDSCAPE ARCHITECTS 102 - 1637 West 5th Avenue Vancouver B.C. V6J 1N5

P 604.684.4611 | F 604.684.0577 | www.dkl.bc.ca

Client:







ALOUETTE **ON THE PARK**

12209, 12219, 12231, 12241, 12251, 222nd Street, 22190 123rd Ave, Maple Ridge

Drawn by:	WH
Checked by:	РК
Date:	10/30/24
Scale:	AS SHOWN

Drawing Title:

Landscape Details

Project No.:

23043

Sheet No.:

L3.2